
## Must Know Tips For Raising Hermit Crabs: A Comprehensive Guide for Caring for Your Shelled Friends

Hermit crabs, with their endearingly quirky personalities and vibrant shells, have become increasingly popular as pets. However, providing proper care for these fascinating creatures requires an informed approach. This comprehensive guide will equip you with essential tips and knowledge to ensure a thriving and fulfilling life for your hermit crab companions.

#### 1. Housing Essentials: Creating a Cozy Abode

\*\*Tank Size and Setup:\*\* Provide an appropriately sized tank, ranging from 10 to 20 gallons for small species and up to 40 gallons for larger varieties. A wider tank is preferable to a tall one, as hermit crabs need ample horizontal space for exploration.



#### Hermit Crab Care: Must-Know Tips For Raising Hermit

**Crabs** by David Gonzalez

🛨 🛨 🛨 🛧 🛨 5 OL	It	of 5
Language	;	English
File size	;	272 KB
Text-to-Speech	:	Enabled
Screen Reader	;	Supported
Enhanced typesetting	:	Enabled
Print length	;	12 pages



\*\*Substrate:\*\* Choose a moisture-retentive substrate such as coconut fiber or sand. Hermit crabs require a humid environment, and the substrate should be kept damp but not waterlogged.

\*\*Shelters and Hiding Places:\*\* Hermit crabs need a variety of hiding places, including caves, shells, and driftwood. Provide multiple options in different sizes to accommodate different crabs.

#### 2. Shell Selection: A Home Away from Home

\*\*Natural and Safe Materials:\*\* Hermit crabs prefer natural shells, such as those of snails or whelks. Avoid painted or plastic shells, as they can be toxic.

\*\*Proper Size:\*\* The shell should be slightly larger than the crab's body, providing enough space to grow and move comfortably.

\*\*Variety and Exchange:\*\* Offer a range of shells in varying sizes and colors to allow crabs to exchange as needed.

#### 3. Nutrition: Fueling a Healthy Lifestyle

\*\*Balanced Diet:\*\* Provide a varied diet of fresh fruits and vegetables, such as apples, carrots, and bananas. Supplement with commercial hermit crab food pellets.

\*\*Protein Sources:\*\* Include protein sources such as cooked chicken, fish, or shrimp occasionally.

\*\*Calcium Intake:\*\* Hermit crabs require calcium for their shell development and overall health. Ensure a constant supply of cuttlebone or crushed eggshells.

#### 4. Water and Humidity: Essential Elements

\*\*Water Accessibility:\*\* Hermit crabs need access to both freshwater and saltwater. Provide a shallow freshwater dish and a larger saltwater dish for soaking.

\*\*Maintaining Humidity:\*\* Keep the substrate damp and spray the tank regularly to maintain a humidity level of around 70-80%. This is important for the crabs' respiration and molting process.

#### 5. Socialization and Behavior

\*\*Solitary or Communal:\*\* Hermit crabs can be both solitary and communal, depending on the species. Research the specific needs of the species you have.

\*\*s:\*\* When introducing new crabs, do so gradually and in a neutral environment to minimize aggression.

\*\*Territorial Behavior:\*\* Hermit crabs can be territorial, especially during molting or mating seasons. Provide ample hiding places and resources to reduce conflict.

#### 6. Health and Care: Prevention and Treatment

\*\*Signs of Illness:\*\* Monitor your crabs for any changes in behavior, appetite, or appearance. Common signs of illness include lethargy, difficulty molting, and shell damage. \*\*Molting Process:\*\* Molting is a natural and important process for hermit crabs. Provide a safe and humid environment during this time and do not disturb the crab.

\*\*Veterinary Care:\*\* If you suspect your hermit crab is ill, seek professional veterinary care from a veterinarian experienced in exotic pets.

#### 7. Enrichment and Stimulation: Enhancing Well-being

\*\*Interactive Play:\*\* Provide toys and obstacles for your hermit crabs to explore and climb. Consider creating miniature landscapes using natural materials.


\*\*Sensory Stimulation:\*\* Offer a variety of textures and scents by introducing different substrates, driftwood, and plants.

\*\*Natural Light:\*\* Hermit crabs benefit from natural sunlight. Provide a safe area in the enclosure for them to bask.

#### : A Rewarding Journey

Raising hermit crabs can be a rewarding and educational experience. By following these tips and providing a suitable environment, you can ensure the health and well-being of your shelled companions. Observe their quirky behaviors, marvel at their intricate shells, and enjoy the unique bond you share with these fascinating creatures.

Remember, each hermit crab is an individual with its own needs and personality. Adapting these tips to the specific requirements of your species will provide the best possible care for your adorable hermit crab friends.



#### Hermit Crab Care: Must-Know Tips For Raising Hermit

Crabs by David Gonzalez		
****	5 out of 5	
Language	: English	
File size	: 272 KB	
Text-to-Speech	: Enabled	
Screen Reader	: Supported	
Enhanced typese	etting: Enabled	
Print length	: 12 pages	






### Slightly Higher Interval Training For 5k Runners: A Comprehensive Guide to Enhanced Performance



Interval training has become an indispensable component in the training regimens of 5k runners worldwide. It offers a unique blend of intensity and recovery, challenging...



# Lazarillo de Tormes and the Swindler: A Tale of Deception and Wit

The story of Lazarillo de Tormes and the swindler is a classic tale of deception and wit, which has captivated readers for centuries. This picaresque novel,...